

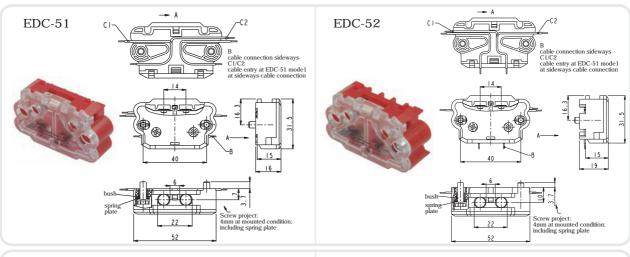
DOOR CONTACT EDC SERIES

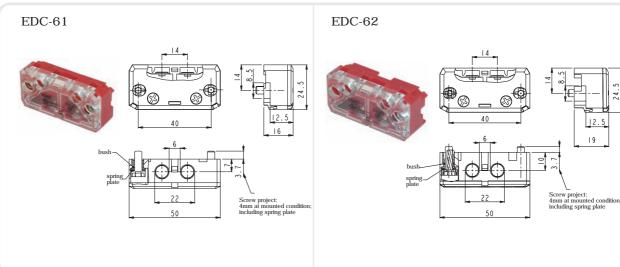
Features

- For use in controlling the closure position of lift doors or as switch for locking mechanism of automatic doors Safety switchwith positive contact
- Quiet Functioning
- Self-cleaning double break contact for long service life

Specifications

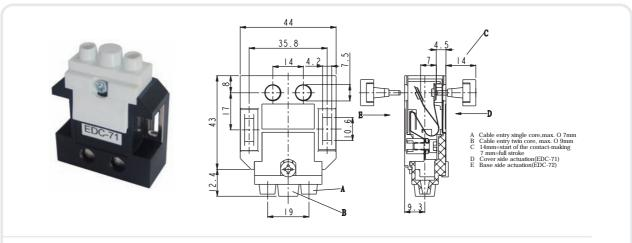
Fiber reinforced PA6/66 (UL94-V0)
Polycarbonate (UL94-V0) transparent
Silver-plated brass with PA6/66 (UL94-V0) enclosure
Cu-rivets with silver coating
2xM4 thread rolling captive screws
1NC
M3.5 screw switch self-lifting clamp (conductor cross-section 0.5 to 1.5 mm²)
30 ops/min
4A
2A/230VAC; 2A/200VDC (according to EN81-1, -2)
Fuse 6A gL
-30~+80°C (-22~176°F)
Mechanically 10 millions operations
IP20 to IEC/EN60529
EN81, CAN/CSA-B44.1/ASME-A15.5, VDE 0660



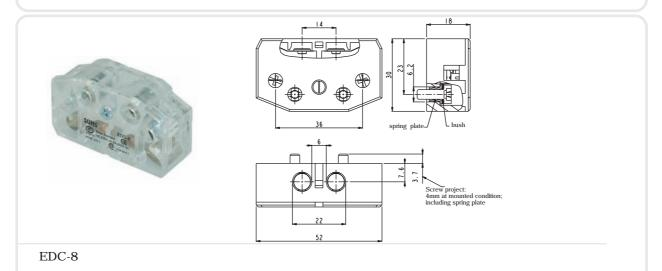


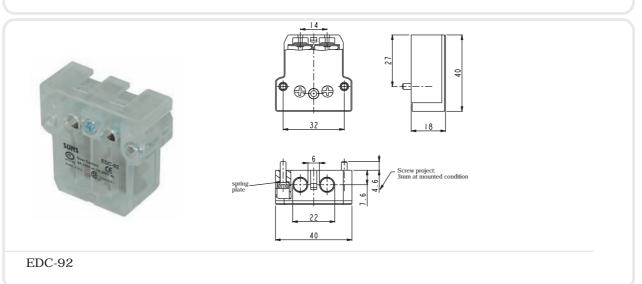


DOOR CONTACT EDC SERIES



EDC-71 EDC-72

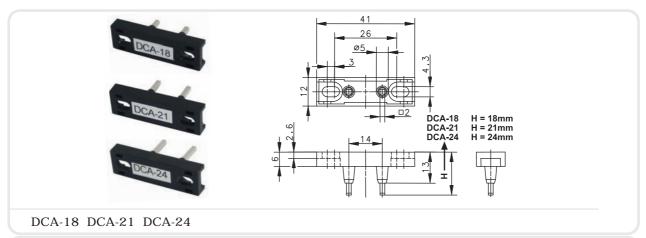


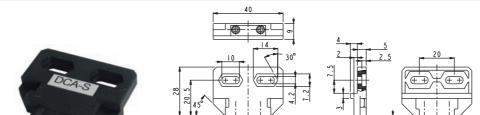




DCA ACTUATOR FOR DOOR CONTACT

For use with EDC5,EDC6,EDC7,EDC8,EDC9 door contacts





DCA-S

